

LED FLOOD LIGHT



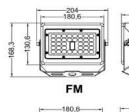


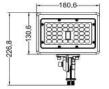
P/N:ALS-FL06-30WCH8A1-acdCA30/40/50 Note:

- ALS= Company name
- FL06 = Product series, LED Flood Light
- 30W = Rating Power
- C = LED manufacturer, C= Seoul 3030
- H8 = Diffuser light angle type,H8=7H6V
- A1 = Version number
- "a" can be any two letters for lamp colors;
- "c" can be "10SP", "20SP" or blank for Surge protector provided or not;
- "d" can be "1/2AM", "YM", "FM", "AM", "DM", "A & DM" for bracket type;

"CA30/40/50 " represents for adjustable CCT 3000K/4000K/5000K.

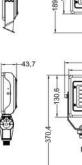
DIMENSIONS

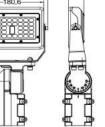




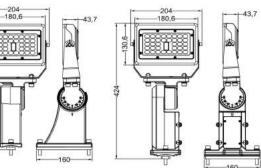
503

1/2AM





43,7



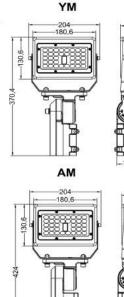
ADVANTAGE

- \triangleright UL certificate.
- IP65 driver, input voltage 100-277VAC. \triangleright
- \triangleright Color Adjustable.
- No UV or IR in the beam. \triangleright
- Easy to install and operate. \geq
- \triangleright Energy saving, long lifespan.
- Light is soft and uniform, safe to eyes. \triangleright
- Instant start, NO flickering, NO humming. \geq
- Green and eco-friendly without mercury. \triangleright

APPLICATION

- Outdoor basketball court, tennis court. \geq
- Badminton court, the football field. \triangleright
- \triangleright The school playground, stadium.
- Community leisure entertainment plaza, \geq
- Warehouse, factory and workshops: \triangleright
- Highway toll station; \geq
- \triangleright Meeting room, exhibition hall;
- Gymnasium and supermarkets, etc. ≻

DM



A&DM



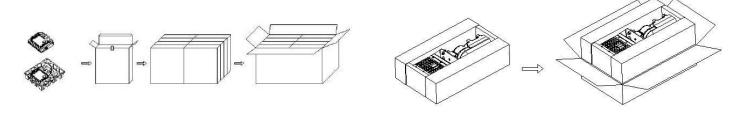
LED FLOOD LIGHT

SPECIFICATIONS

	Input Power	30W				
OPTICAL	Cover	LENS				
	Lumen	3000K	4000K	5000K		
		3450-3900LM	4050-4500LM	3750-4200LM		
	Viewing Angle	7H6V				
	Color Temperature	3000K/4000K/5000K				
	CRI	>80				
ELECTRICAL	Input Voltage	100-277VAC 50/60Hz				
	PF	≥0.9				
	THD	≤20%				
	Driver Model	China Brand Driver				
	LED Type	SMD3030 (1W)				
	LED Brand	Seoul				
MATERIALS	LED QTY	72PCS (36*2)				
MATERIALS	Housing	Aluminum Alloy				
	Housing Color	Any Colors				
	Waterproof Rating	WET (IP65)				
OTHERS	Operating Temperature	-20℃ TO 50℃				
	Operating Humidity	10%-90% RH				
	Storage Temperature	-30℃ TO 80℃				
	Storage Humidity	10%-95% RH				
	Warranty Time	5 Years				

PACKAGE

		FM	YM	1/2 AM	AM	DM	A&DM
Lamps Net Weight		1.1kg	1.1kg	1.1kg	2.7kg	3.1kg	3.5kg
Inner box Qty/ Carton		281*235*70 mm					
		1 PCS			1		
	Weight/Carton	1.3kg	1.3kg	1.3kg			
size		484*302*297 mm			440*245*130mm		
Outer box	Qty/ Carton	8 PCS			1PCS		
	Weight/Carton	11.2kg	11.2kg	11.2kg	3.2kg	3.6kg	4.0kg



FM/YM/1/2AM

AM/DM/A&DM



LIGHT DISTRIBUTION TESTING PARAMETERS

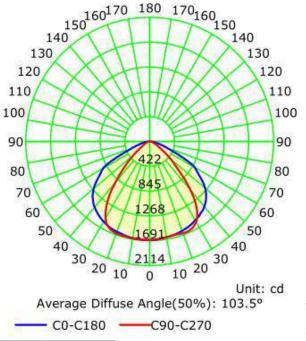
Luminaire Property

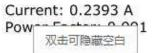
Luminaire Manufacturer: Voltage: 120.0 V Power: 28.46 W

Photometric Results

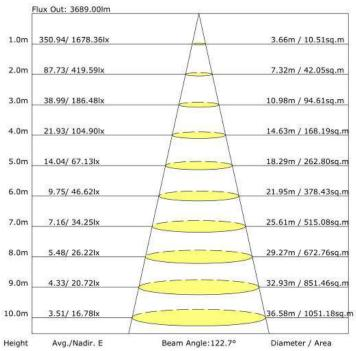
IES Classification: Type I Total Rated Lamp Lumens: 4004.6 Im Efficiency: 100% Upward Ratio: 0% Central Intensity: 1678.36 cd Pos of Max. Intensity: H247.5 V11

Luminous Intensity Distribution Curve





Longitudinal Classification: Very Short Measurement Flux: 4004.6 lm Downward Ratio: 100% Luminaire Efficacy Rating (LER): 140.71 Max. Intensity: 1691.24 cd



NOTICE FOR USER

- > Please turn off power before install or change assembly parts.
- The input voltage and lamps should be matched, after connecting the power line, Please make sure the wiring section is insulated.
- > No-professionals, must not install and disassemble the lamps.

TROUBLE SHOOTINGS

Troubles	Check points		
Flickering of the light	Turn off the power and turn on again in 3 minutes. If same phenomena occur, then call agencies.		
Out of working	Please check the connection.		

The Average Illuminance Effective Figure